

# FMCP1055 DATA SHEET

# **Drop-In 90 Degree Hybrid Coupler From 2 GHz to 4 GHz Rated To 100 Watts**

The FMCP1055 operates from 2 GHz to 4 GHz and can handle 100 watts of power with 18 dB isolation. The package is 1.35 inch by .5 inch with gold plated silver leads and can be attached to a heat sink and PCB by screws. Gold plated leads are resistant to oxidation for ease of soldering and ensuring superior electrical performance of 1.25:1 VSWR and an insertion loss of 0.4 dB.

The FMCP1055 is part of Fairview Microwave's family of 90 degree hybrid couplers in drop-in packages. These couplers feature small drop-in packages that can handle power up to 1,000 Watts. They are available in both narrow and broad bandwidths. These quadrature hybrids are excellent for any situation to either equally split an input signal into two paths with a 90 degree phase shift between them or to combine two signals while maintaining high isolation between them.

#### **Electrical Specifications**

Description	Min	Тур	Мах	Units
Frequency Range	2		4	GHz
Impedance		50		Ohms
Phase Difference		90		Degrees
Insertion Loss			0.4	dB
Isolation	18			dB
VSWR			1.25:1	
Amplitude Balance		±0.5		dB
Phase Balance		±5		Degrees
Input Power (CW)			100	Watts

#### **Mechanical Specifications**

<b>Size</b> Length Width Height Weight Body Plating Specificatio	on	1.35 in [34.29 mm] 0.14 in [3.56 mm] 0.5 in [12.7 mm] 0.01 lbs [4.54 g] MIL-DTL-5541		
<b>Configuration</b> RF Connector Type Contact Material and Plating		Pin Silver, Gold		
Environmental Specific Temperature Operating Range	ations	-55 to +85 deg C		
Compliance Certificatio document) RoHS Compliant REACH Compliant	<b>ons</b> (visit www.Fai	rviewMicrowave.com for currer 12/17/2015	۱t	
Plotted and Other Data Notes:	I			



## Features:

- High Power
- 18 dB isolation
- 2 GHz to 4 GHz Frequency Range
- Gold Plated Silver Leads
- 1.35 inch by 0.5 inch package
  Clear Chem Film Per
- MIL-DTL-5541

## **Applications:**

- Test and measurement
- Military Communications
- Commercial Communications
- Wireless Communications
- SATCOM
- Military Electronic Systems

REV 1.0 Page 1 of 5 Copyright © 2016

Fairview Microwave 1130 Junction Dr. #100 Allen, TX 75013

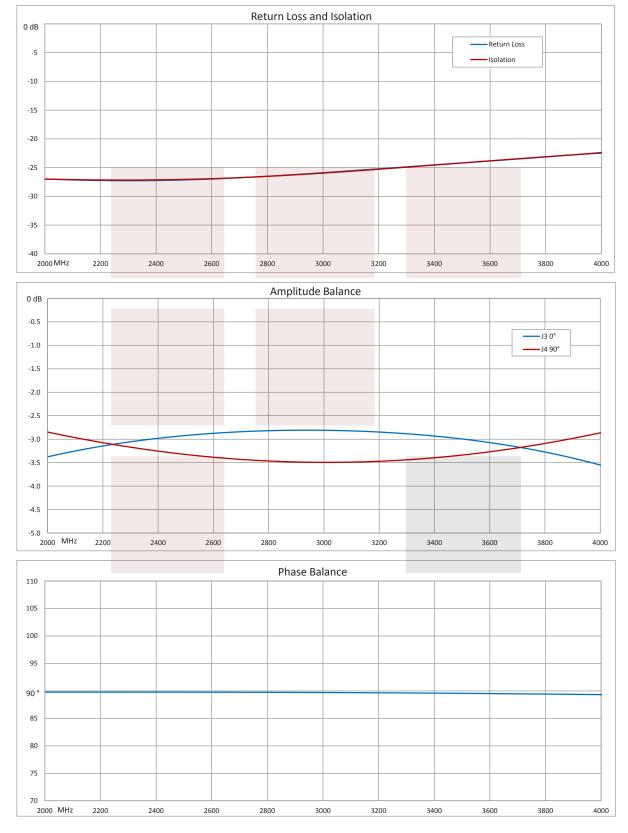
Fax: (972) 649-6689 www.fairviewmicrowave.com sales@fairviewmicrowave.com

Tel: 1-800-715-4396 / (972) 649-6678





#### **Typical Performance Data**









Drop-In 90 Degree Hybrid Coupler From 2 GHz to 4 GHz Rated To 100 Watts from Fairview Microwave is in-stock and available to ship same-day. All of our RF/microwave products are available off-the-shelf from our ISO 9001:2008 certified facilities in Allen, Texas. Fairview Microwave is RF on-demand.

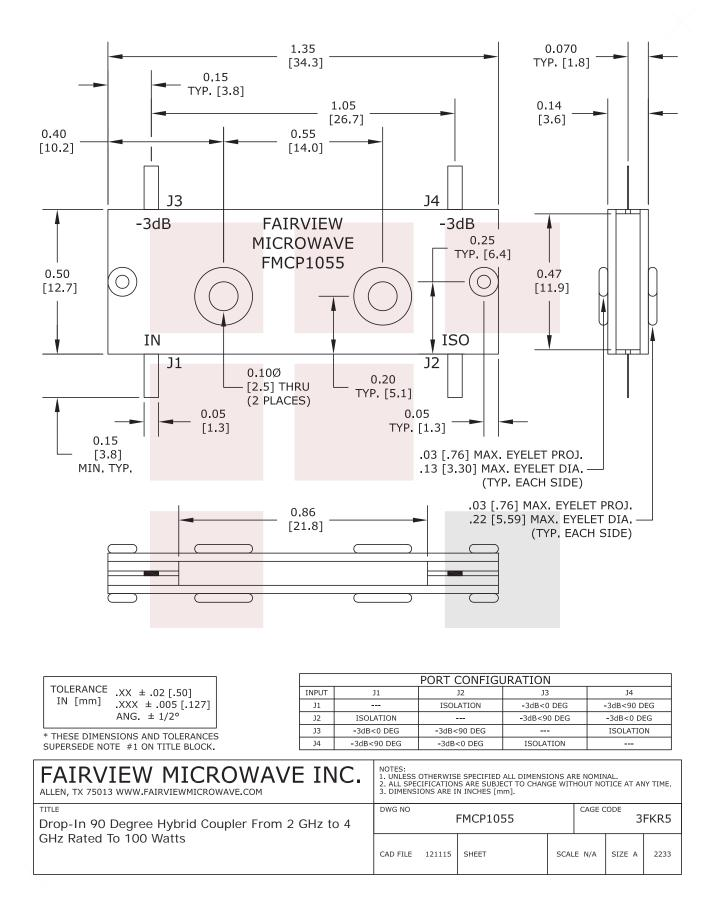
For additional information on this product, please click the following link: Drop-In 90 Degree Hybrid Coupler From 2 GHz to 4 GHz Rated To 100 Watts FMCP1055

URL: http://www.fairviewmicrowave.com/pin-90-degree-hybrid-coupler-2-4-ghz-100-watts-fmcp1055-p.aspx

The information contained in this document is accurate to the best of our knowledge and representative of the part described herein. It may be necessary to make modifications to the part and/or the documentation of the part, in order to implement improvements. Fairview Microwave reserves the right to make such changes as required. Unless otherwise stated, all specifications are nominal. Fairview Microwave does not make any representation or warranty regarding the suitability of the part described herein for any particular purpose, and Fairview Microwave does not assume any liability arising out of the use of any part or documentation.

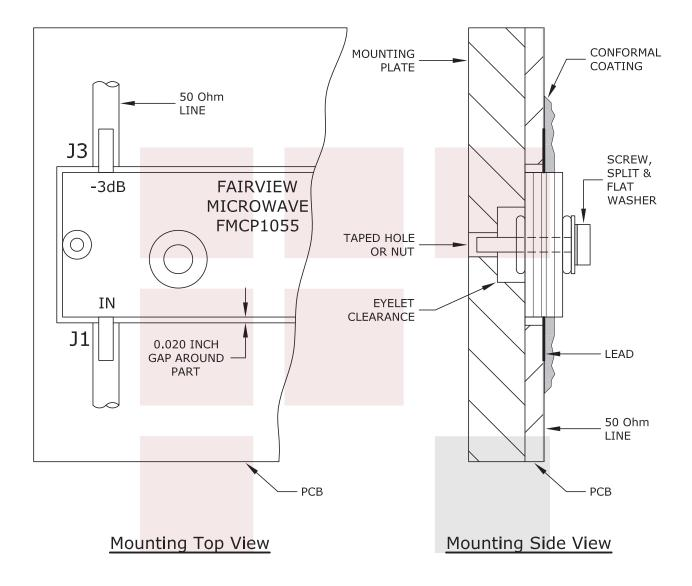












NOTE:

- 1. CONFORMAL COATING IS RECOMMENDED AT THE LEAD / 50 Ohm LINE INTERFACE FOR HIGH POWER APPLICATIONS TO PREVENT VOLTAGE ARCING.
- 2. TO INSURE PROPER GROUNDING THE BOTTOM PLATE OF COUPLER MUST LAY FLAT ON MOUNTING SURFACE. PLEASE ALLOW CLEARANCE FOR ALL EYELET PROJECTIONS IN BASE PLATE.
- 3. SOLDER LEADS TO 50 Ohm LINES USING LEAD FREE OR Sn63 ALLOY.
- 4. TORQUE STAINLESS STEEL SCREW, SPLIT AND FLAT WASHER TO 2.5 in-lbs.

FAIRVIEW MICROWAVE INC.	NOTES: 1. UNLESS OTHERWISE SPECIFIED ALL DIMENSIONS ARE NOMINAL. 2. ALL SPECIFICATIONS ARE SUBJECT TO CHANGE WITHOUT NOTICE AT ANY TIME. 3. DIMENSIONS ARE IN INCHES [mm].					
Drop-In 90 Degree Hybrid Coupler From 2 GHz to 4 GHz Rated To 100 Watts	DWG NO FMCP1055			CAGE CODE 3FKR5		
	CAD FILE 121115	SHEET	SCALE	E N/A	SIZE A	2233